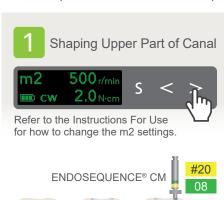
Tri Auto ZX2 Brasseler ENDOSEQUENCE® CM Recommend Settings

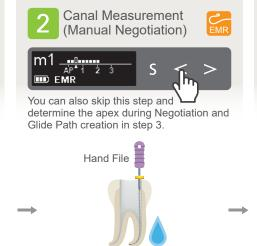
Be sure to read the accompanying Instructions for Use before using the Tri Auto ZX2.

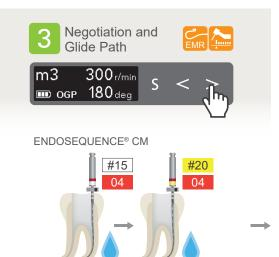
- * When you change the default settings, be sure that the settings are as expected prior to use.
- * Use files very carefully and in the event of any setting discrepancy, always follow the recommendations of the manufacturer of each file.

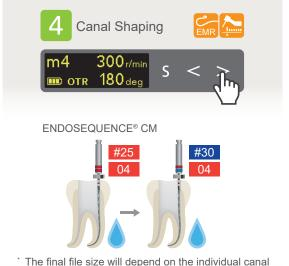


The Tri Auto ZX2 is an endodontic motor that is able to establish apical patency (negotiation), a glide path, and perform canal shaping while using the EMR (Electric Measuring of Root canal length) function. Operation mode, file rotation speed, and torque value are initially set in each memory.

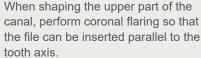


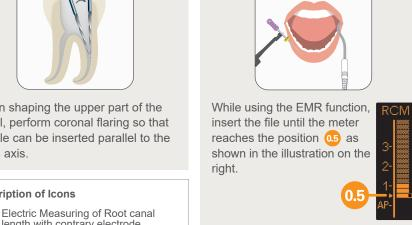




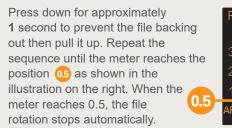


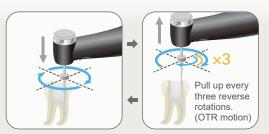


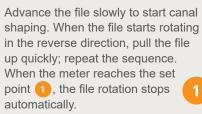




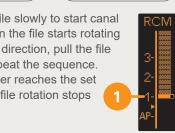








shape.



Description of Icons



length with contrary electrode



Motor rotation control in conjunction with EMR function



Irrigation



For more information. scan the QR code to the left. Trademarks (™) and Registered Trademarks (®): The names of companies, products, services, etc. used in this manual are either trademarks or registered trademarks owned by each company

